MQWI®

Dynamic use of preventive measures in Mowi

Digital FHF lice conference, 19 & 20 januar 2021

Benedicte Simensen, Gordon Ritchie, Henrik Trengereid



Why preventive tools?

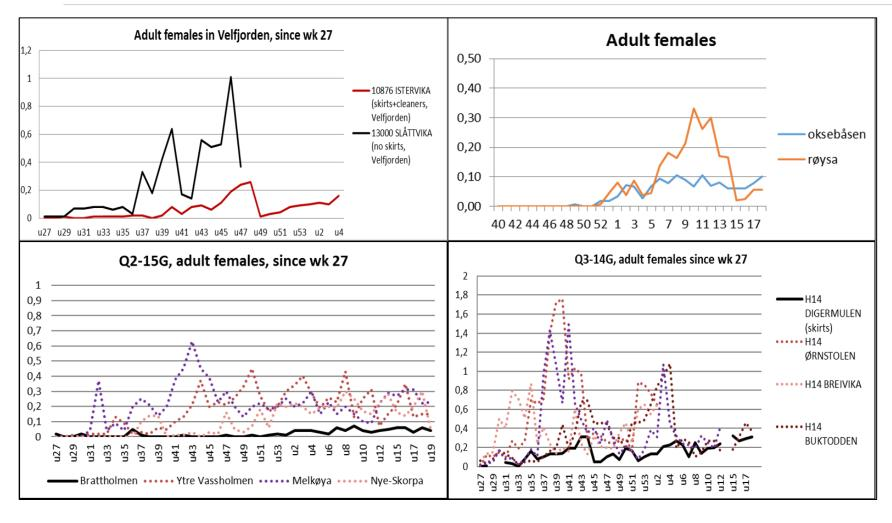
Introduction

- We of course have and need different tools for lice, but..
- Treatments come with certain challenges, including
 - Handling, stress, risk of mortality
 - Feed withdrawal and growth impacts
 - Potentially development of resistance
 - Significant costs
- We aim to transition from a treatment and «fire fighting» approach to a strategy of pro-active prevention and reducing lice infestations in all cages on the suitable farms





Many good results with skirts...



- Skirts have given better lice control in periods
- No significant negative impacts on welfare seen in our trials
- Water quality is key



... and deep lights and/or deep feeding

TEST
Deep lights
Deep feeding
Cleanerfish

CONTROL Natural light Surface feeding Cleanerfish TEST
Deep lights
Deep feeding
Cleanerfish

CONTROL Natural light Surface feeding Cleanerfish

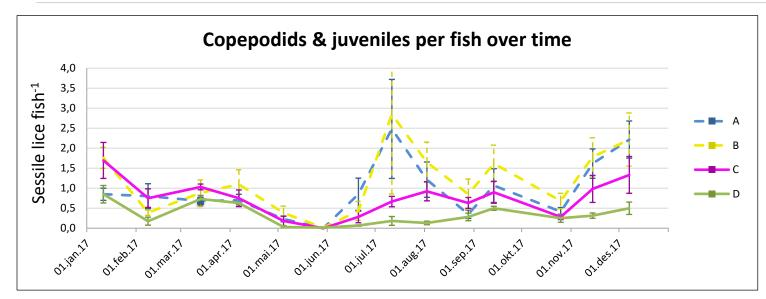


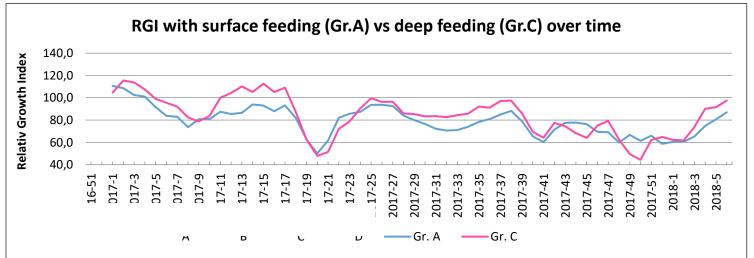


- We can alter fish behaviour and swimming depth in the pen with deep feeding and deeper placement of lights
- No negative impacts on welfare seen in our trials
- Need to be tailored to seasonal changes especially in temperature



... even better results with all tools combined (skirts+aeration+deep feeding+deep lights)

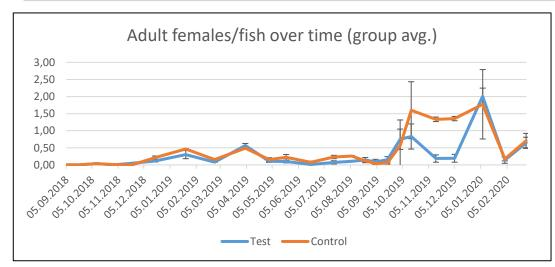


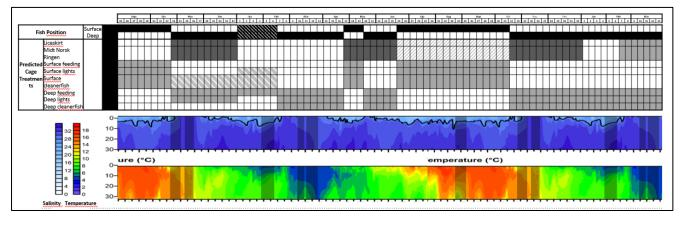


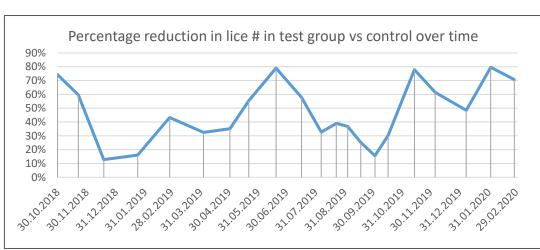
- Lower infestation with combination of preventive tools (Group D), over time but with seasonal effect
- No negative impacts on fish welfare shown in our trials
- No negative impact on fish performance. Growth better with subfeeder in some conditions.

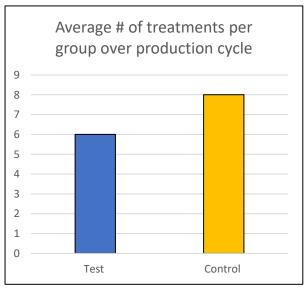


Dynamic use of preventive tools: skirts+aeration+adjusted feeding+lights










- Consistently less lice in test group with Dynamic prevention
- Saved two treatments (25%)
- Lower mortality & no significant negative impacts on fish welfare



Dynamic use of preventive tools - background



Main drivers of fish behaviour:


- o Temperature
- o Feed
- Oxygen
- o Light level

Main drivers of lice behavior:

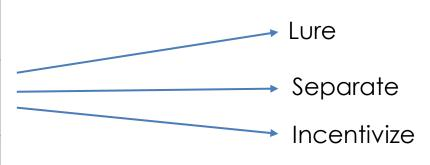
- Salinity
- o Light
- Temperature
- Hydrodynamics
- Season, location & weather!
- Surveillance key for correct decisions

Aim; adjust tools according to environment \rightarrow separate fish and parasite as often as possible!





	Homogenous temperature in water column	2. Optimal temperature in the surface	3. Optimal temperature deep
A. Homogenous salinity in water column	1A. Deep feeding,	2A. Surface feeding,	3A. Deep feeding,
	deep lights, skirt and	deep lights, skirt and	deep lights, skirt,
	aeration	aeration	aeration
B. Brackish layer present down to 5m	1B. Surface feeding,	2B. Surface feeding,	3B. Deep feeding,
	surface lights	surface lights	surface lights





Dynamic use of preventive tools against sea lice

Summary

Preventive tools


 Prevention is better than frequent treatment; for fish health, welfare and fish performance

Behaviour

- Behaviour of fish and lice is dependent on environmental conditions
- To make correct decisions, monitoring is essential
- Lure Separate Incentivize. As many fish as possible, as often as possible.

Change preventive tools

- According to environmental conditions on site and use the tools optimally and dynamically
- Minimize amount of treatments



Thank you

Benedicte.Simensen@mowi.com Gordon.Ritchie@mowi.com Henrik.Trengereid@mowi.com

